





REVOLUTION ATX3.0 850W / 1000W / 1200W



REVOLUTION ATX3.0

- Intel PSU DG ATX 3.0 Compatible
- Native 12VHPWR Cable
- 80 PLUS® GOLD Certified Power Supply
- Smart Semi-fanless Control
- 100% Japanese Electrolytic Capacitors
- Fluid Dynamic Bearing (FDB) Fan
- Single Rail +12V & DC to DC Circuit Design











Features

- ATX 3.0 Compatible & PCIe 5.0 Ready
 - Shorter Power-on Time powers the system faster
 - Deliver higher efficiency at lite load such as standby mode or motionless condition
 - Sustain up to 200% power load for GPU's excursion
 - With 12VHPWR cable for high-end GPU (NVIDIA RTX40 series)

User Friendly & Compatibility

- Easily connect to PSU and GPU with native 12VHPWR cable, which has the same connector on both side
- Easier cable management with full-modular design
- Bend and store cable inside the PSU shroud easily with low-profile black flat cables
- Avoid shutting down from heavy usage with single rail +12V design, which bears higher electric current

Efficiency & Security

- 80 PLUS® GOLD certification delivers up to 90% efficiency at 50% power load
- 100% Japanese electrolytic capacitors, which offer stability and reliability to prolong lifespan
- Multiple protection circuitries of OCP, OVP, UVP, OPP, SCP and OTP that provide secure experience

Silent Operation

- Semi-fanless control for absolute silence under 30% load
- Provide a silent environment to concentrate on gaming with FDB fan

Multi-monitor Usage

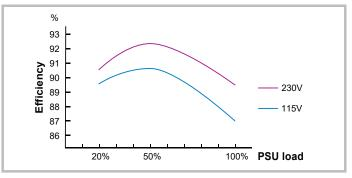
- Support up to two high-end GPU with extra dual PCIe 8pin to 12VHPWR cable, which allows gaming and live streaming at the same time



Full-modular Design



Extra dual PCIe 8 pin to 12VHPWR Cable



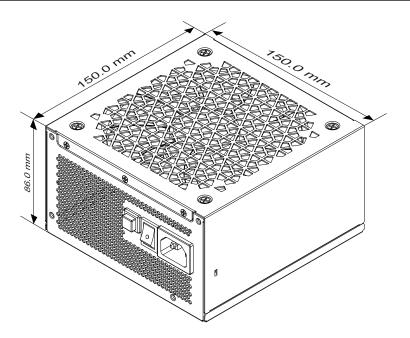
80 PLUS® Gold Certification



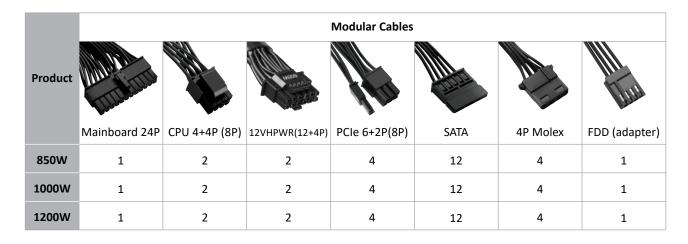
Smart Semi-fanless Control

Dimension

Unit: mm



Cables & Connectors



Specifications

Model Number	ERA8	50EWT	ERA1000EWT		ERA1200EWT			
AC Input Voltage	100-240VAC, 50-60Hz		100-240VAC, 50-60Hz		100-240VAC, 50-60Hz			
AC Input Current	10-5A		13A		15.0A			
	DC Output							
	Rated	Combined	Rated	Combined	Rated	Combined		
+3.3V	22A	120W	22A	120W	22A	120W		
+5V	22A		22A		22A			
+12V	70.8A	849.6W	83.33A	1000W	100A	1200W		
-12V	0.3A	3.6W	0.3A	3.6W	0.3A	3.6W		
+5Vsb	3A	15W	3A	15W	3A	15W		
Total Power	850W		1000W		1200W			
Dimensions	150(W) x 86(H) x 150(D)mm							













Logistic Information						
Model		ERA850EWT	ERA1000EWT	ERA1200EWT		
Daniel	EAN	4713157727268	4713157727275	4713157727282		
Bar code	UPC	819315027264	819315027271	819315027288		
Box Dimension		337 x 227 x 117 mm				
Gross Weight / Unit		3.72KG	3.78KG	3.84KG		
Carton D	Carton Dimension 613 x 350 x 257 mm					
Q'ty / Carton		5pcs				
Gross Weight / Carton		18.6KG	18.9KG	19.2KG		