

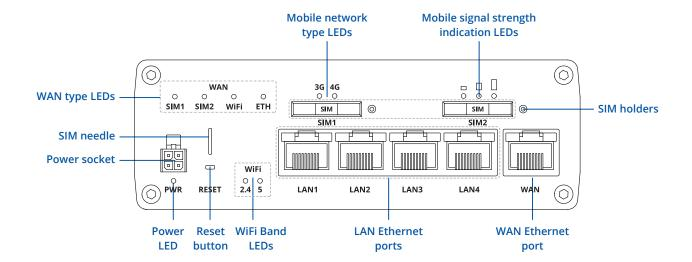
# RUTX14



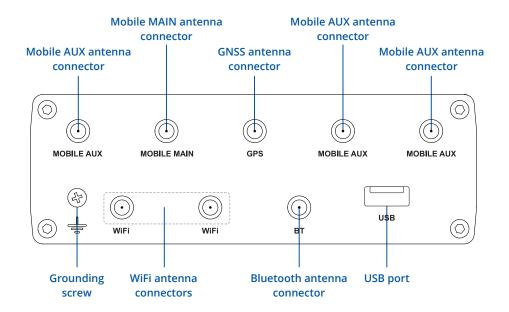


## **HARDWARE**

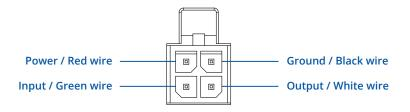
#### **FRONT VIEW**



#### **BACK VIEW**



#### **POWER SOCKET PINOUT**





# **FEATURES**

Mobile module	4G (LTE) – Cat 12 up to 600 Mbps, 3G – up to 42 Mbps		
SIM/mobile module switch 2 SIM cards, auto switch cases: weak signal, data limit, SMS limit, roaming, no network, network denied, data connec			
Status	Signal strength, SINR, RSRP, RSRQ, Bytes sent/received, connected band, carrier aggregation, IMSI, ICCID,		
SMS	SMS status, SMS configuration, send/read SMS via HTTP POST/GET, Email to SMS, SMS to Email, SMS to HTTP, SMS to SMS, SMS auto replay		
Black/White list (planned)	Operator black/white list		
Multiple PDN	Possibility to use different PDNs for multiple network access and services		
Band management	Band lock, Used band status display		
APN	Auto APN		
Bridge mode	Direct connection (bridge) between mobile ISP and device on LAN		

#### WIRELESS

Wireless mode 802.11b/g/n/ac Wave 2 (WiFi 5) with data transmission rates up to 867 Mbps (Dual Band, MU-MIMO), 802.11r fast transmission rates up to 867 Mbps (Dual Band, MU-MIMO), 802.11r fast transmission rates up to 867 Mbps (Dual Band, MU-MIMO), 802.11r fast transmission rates up to 867 Mbps (Dual Band, MU-MIMO), 802.11r fast transmission rates up to 867 Mbps (Dual Band, MU-MIMO), 802.11r fast transmission rates up to 867 Mbps (Dual Band, MU-MIMO), 802.11r fast transmission rates up to 867 Mbps (Dual Band, MU-MIMO), 802.11r fast transmission rates up to 867 Mbps (Dual Band, MU-MIMO), 802.11r fast transmission rates up to 867 Mbps (Dual Band, MU-MIMO), 802.11r fast transmission rates up to 867 Mbps (Dual Band, MU-MIMO), 802.11r fast transmission rates up to 867 Mbps (Dual Band, MU-MIMO), 802.11r fast transmission rates up to 867 Mbps (Dual Band, MU-MIMO), 802.11r fast transmission rates up to 867 Mbps (Dual Band, MU-MIMO), 802.11r fast transmission rates up to 867 Mbps (Dual Band, MU-MIMO), 802.11r fast transmission rates up to 867 Mbps (Dual Band, MU-MIMO), 802.11r fast transmission rates up to 867 Mbps (Dual Band, MU-MIMO), 802.11r fast transmission rates up to 867 Mbps (Dual Band, MU-MIMO), 802.11r fast transmission rates up to 867 Mbps (Dual Band, MU-MIMO), 802.11r fast transmission rates up to 867 Mbps (Dual Band, MU-MIMO), 802.11r fast transmission rates up to 867 Mbps (Dual Band, MU-MIMO), 802.11r fast transmission rates up to 867 Mbps (Dual Band, MU-MIMO), 802.11r fast transmission rates up to 867 Mbps (Dual Band, MU-MIMO), 802.11r fast transmission rates up to 867 Mbps (Dual Band, MU-MIMO), 802.11r fast transmission rates up to 867 Mbps (Dual Band, MU-MIMO), 802.11r fast transmission rates up to 867 Mbps (Dual Band, MU-MIMO), 802.11r fast transmission rates up to 867 Mbps (Dual Band, MU-MIMO), 802.11r fast transmission rates up to 867 Mbps (Dual Band, MU-MIMO), 802.11r fast transmission rates up to 867 Mbps (Dual Band, MU-MIMO), 802.11r fast transmission rates up to 867 Mbps (Dual Band, MU-MIMO), 802	
WiFi security	WPA3-EAP, WPA3-SAE, WPA2-Enterprise-PEAP, WPA2-PSK, WEP; AES-CCMP, TKIP, Auto Cipher modes, client separation
ESSID	ESSID stealth mode
WiFi users	up to 150 simultaneous connections
Wireless Hotspot	Captive portal (Hotspot), internal/external Radius server, built in customizable landing page

#### **ETHERNET**

WAN	1 x WAN port (can be configured as LAN) 10/100/1000 Mbps, compliance with IEEE 802.3, IEEE 802.3u, 802.3az standards, supports auto MDI/MDIX crossover
LAN	4 x LAN ports, 10/100/1000 Mbps, compliance with IEEE 802.3, IEEE 802.3u, 802.3az standards, supports auto MDI/MDIX

#### **BLUETOOTH**

Bluetooth 4.0	Bluetooth low energy (LE) for short range communication
---------------	---

#### **NETWORK**

Routing	Static routing, Dynamic routing (BGP, OSPF v2, RIP v1/v2, EIGRP, NHRP)	
Network protocols	TCP, UDP, IPv4, IPv6, ICMP, NTP, DNS, HTTP, HTTPS, FTP, SMTP, SSL v3, TLS, ARP, VRRP, PPP, PPPoE, UPNP, SSH, DHCP, Telner client, SNMP, MQTT, Wake on LAN (WOL), DLNA	
VoIP passthrough support	H.323 and SIP-alg protocol NAT helpers, allowing proper routing of VoIP packets	
Connection monitoring	Ping Reboot, Wget reboot, Periodic Reboot, LCP and ICMP for link inspection	
Firewall	Port forwards, traffic rules, custom rules	
DHCP	Static and dynamic IP allocation, DHCP Relay, Relayd	
QoS / Smart Queue Management (SQM)	Traffic priority queuing by source/destination, service, protocol or port, WMM, 802.11e	
DDNS	Supported >25 service providers, others can be configured manually	
Network backup	VRRP, Mobile, Wired and WiFi WAN options, each of which can be used as an automatic Failover	
Load balancing	Balance Internet traffic over multiple WAN connections	
SSHFS	Possibility to mount remote file system via SSH protocol	



_	_	_	 -	-	,
`	ы		 R	 l V	•

SECURITY		
Authentication	Pre-shared key, digital certificates, X.509 certificates	
Firewall	Pre-configured firewall rules can be enabled via WebUI, unlimited firewall configuration via CLI; DMZ; NAT; NAT-T	
Attack prevention	DDOS prevention (SYN flood protection, SSH attack prevention, HTTP/HTTPS attack prevention), port scan prevention (SYN-FIN, SYN-RST, X-mas, NULL flags, FIN scan attacks)	
VLAN	Port and tag based VLAN separation	
Mobile quota control	Custom data limits for both SIM cards	
WEB filter	Blacklist for blocking out unwanted websites, Whitelist for specifying allowed sites only	
Access control	Flexible access control of TCP, UDP, ICMP packets, MAC address filter	
VPN		
OpenVPN	Multiple clients and a server can run simultaneously, 12 encryption methods	
OpenVPN Encryption	DES-CBC, RC2-CBC, DES-EDE-CBC, DES-EDE3-CBC, DESX-CBC, BF-CBC, RC2-40-CBC, CAST5-CBC, RC2-64-CBC, AES-128-CBC, AES-192-CBC, AES-256-CBC	
IPsec	IKEv1, IKEv2, with 5 encryption methods for IPsec (DES, 3DES, AES128, AES192, AES256)	
GRE	GRE tunnel	
PPTP, L2TP	Client/Server instances can run simultaneously, L2TPv3 support	
Stunnel	Proxy designed to add TLS encryption functionality to existing clients and servers without any changes in the program's code	
DMVPN	Method of building scalable IPsec VPNs	
SSTP	SSTP client instance support	
ZeroTier	ZeroTier VPN client support	
ID filtering	Respond to one ID in range [1;255] or any	
ID filtering	Respond to one ID in range [1;255] or any	
Allow remote access	Allow access through WAN	
Custom registers	Modbus TCP custom register block, which allows to read/write to a file inside the router, and can be used to extend Modbus TCP slave functionality	
MODBUS TCP MASTER		
Supported functions	01, 02, 03, 04, 05, 06, 15, 16	
Supported data formats	8 bit: INT, UINT; 16 bit: INT, UINT (MSB or LSB first); 32 bit: float, INT, UINT (ABCD (big-endian), DCBA (little-endian), CDAB, BADC), HEX, ASCII	
MQTT GATEWAY		
Gateway	Allows sending commands and receiving data from Modbus Master trough MQTT broker	
DATA TO SERVER		
Protocols	HTTP(S), MQTT, Azure MQTT, Kinesis	
IOT PLATFORMS		
Clouds of things	Allows monitoring of: Device data, Mobile data, Network info, Availability	
ThingWorx	Allows monitoring of: WAN Type, WAN IP Mobile Operator Name, Mobile Signal Strength, Mobile Network Type	
Cumulocity	Allows monitoring of: Device Model, Revision and Serial Number, Mobile Cell ID, ICCID, IMEI, Connection Type, Operator, Signal Strength, WAN Type and IP	
Azure IoT Hub	Can send device IP, Number of bytes send/received/ 3G connection state, Network link state, IMEI, ICCID, Model, Manufacturer, Serial, Revision, IMSI, Sim State, PIN state, GSM signal, WCDMA RSCP, WCDMA EC/IO, LTE RSRP, LTE SINR, LTE RSRQ, CELL ID, Operator, Operator number, Connection type, Temperature, PIN count to Azure IoT Hub server	



#### **MONITORING & MANAGEMENT**

WEB UI	HTTP/HTTPS, status, configuration, FW update, CLI, troubleshoot, event log, system log, kernel log
FOTA	Firmware update from server, automatic notification
SSH	SSH (v1, v2)
SMS	SMS status, SMS configuration, send/read SMS via HTTP POST/GET
CALL	Reboot, Status, Mobile data on/off, Output on/off
TR-069	OpenACS, EasyCwmp, ACSLite, tGem, LibreACS, GenieACS, FreeACS, LibCWMP, Friendly tech, AVSystem
MQTT	MQTT Broker, MQTT publisher
SNMP	SNMP (v1, v2, v3), SNMP trap
JSON-RPC	Management API over HTTP/HTTPS
MODBUS	MODBUS TCP status/control
RMS	Teltonika Remote Management System (RMS)

#### SYSTEM CHARACTERISTICS

CPU	Quad-core ARM Cortex A7, 717 MHz
RAM	256 MB, DDR3
FLASH storage	256 MB, SPI Flash

#### FIRMWARE / CONFIGURATION

WEB UI	Update FW from file, check FW on server, configuration profiles, configuration backup
FOTA	Update FW/configuration from server
RMS	Update FW/configuration for multiple devices at once
Keep settings	Update FW without losing current configuration

#### FIRMWARE CUSTOMIZATION

Operating system	RutOS (OpenWrt based Linux OS)
Supported languages	Busybox shell, Lua, C, C++
Development tools	SDK package with build environment provided

#### **LOCATION TRACKING**

GNSS	GPS, GLONASS, BeiDou, Galileo and QZSS
Coordinates	GNSS coordinates via WebUI, SMS, TAVL, RMS
NMEA	NMEA 0183
Server software	Supported server software: TAVL, RMS
Geofencing	Configurable multiple geofence zones

#### USB

Data rate	USB 2.0
Applications	Samba share, USB-to-serial
External devices	Describility to connect outgrad UDD flack drive additional modern printer
LATEITIAI GEVICES	Possibility to connect external HDD, flash drive, additional modem, printer
Storage formats	FAT, FAT32, NTFS
Storage rormats	FAI, FAI32, NIFS

#### INPUT/OUTPUT

Input	1 x Digital Input, 0 - 6 V detected as logic low, 8 - 30 V detected as logic high	
Output	1 x Digital Output, Open collector output, max output 30 V, 300 mA	
Events	SMS, Email, RMS	
I/O juggler	Allows to set certain I/O conditions to initiate event	



#### **POWER**

Connector	4 pin industrial DC power socket		
Input voltage range	ltage range 9 – 50 VDC, reverse polarity protection, voltage surge/transient protection		
PoE (passive)	Passive PoE. Possibility to power up through LAN1 port, not compatible with IEEE802.3af, 802.3at and 802.3bt standards		
Power consumption	Idle: <4 W. Max: <22 W		

#### PHYSICAL INTERFACES (PORTS, LEDS, ANTENNAS, BUTTONS, SIM)

Ethernet	5 x RJ45 ports, 10/100/1000 Mbps	
I/Os	1 x Digital Input, 1 x Digital Output on 4 pin power connector	
Status LEDs	$2 \times 10^{-2} \times $	
SIM	2 x SIM slots (Mini SIM - 2FF), 1.8 V/3 V, external SIM holders	
Power	1 x 4 pin DC connector	
Antennas	4 x SMA for LTE, 2 x RP-SMA for WiFi, 1 x RP-SMA for Bluetooth, 1 x SMA for GNNS	
USB	1 x USB A port for external devices	
Reset	Reboot/User default reset/Factory reset button	
Other	1 x Grounding screw	

#### PHYSICAL SPECIFICATION

Casing material	Full aluminium housing	
Dimensions (W x H x D)	132 x 44 x 95 mm	
Weight	515 g	
Mounting options	DIN rail (can be mounted on two sides), flat surface placement	

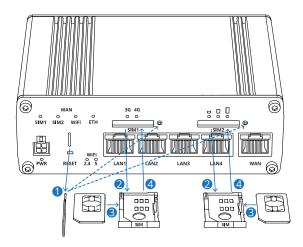
#### **OPERATING ENVIRONMENT**

Operating temperature	-40 C to 75 C
Operating humidity	10 % to 90 % non-condensing



## HARDWARE INSTALLATION

- 1. Pull out the SIM needle from the front panel of the router and push the SIM holder button with the SIM needle.
- 2. Pull out the SIM holder.
- 3. Insert your SIM card into the SIM holder.
- 4. Slide the SIM holder back into the router.
- 5. Attach all antennas.
- 6. Connect the power adapter to the socket on the front of the device. Then plug the other end of the power adapter into a power outlet.
- 7. Connect to the device wirelessly using SSID and password provided on the device information label or use an Ethernet cable connected to LAN port.



#### **LOGIN TO DEVICE**

- 1. To enter the router's Web interface (WebUI), type http://192.168.1.1 into the URL field of your Internet browser.
- 2. Use login information shown in image A when prompted for authentication.
- 3. After you log in, you will be prompted to change your password for security reasons. The new password must contain at least 8 characters, including at least one uppercase letter, one lowercase letter, and one digit. This step is mandatory, and you will not be able to interact with the router's WebUI before you change the password.
- 4. When you change the router's password, the Configuration Wizard will start. The Configuration Wizard is a tool used to set up some of the router's main operating parameters.
- 5. Go to the Overview page and pay attention to the Signal Strength indication (image B). To maximize the cellular performance try adjusting the antennas or changing the location of your device to achieve the best signal conditions.





#### **TECHNICAL INFORMATION**

Radio specifications		
RF technologies	3G, 4G, GNSS, WiFi, BLE	
Max RF power	24 dBm@WCDMA, 23 dBm@LTE, 23 dBm@WiFi 10 dBm@BLE	
Bundled accessories specifications*		
Power adapter	Input: 0.6 A@100-240 VAC, Output: 12 VDC, 1.5 A, 4 pin plug	
Mobile antenna	698~960 / 1710~2690 MHz, 50 Ω, VSWR<3, gain** 3 dBi, omnidirectional, SMA male connector	
GNSS antenna	1575.42~1602 MHz, 2.2~5 VDC, VSWR<1.5, active total gain** 28 dB (typ.), RHCP polarization, SMA male connector	
WiFi antenna	400~2483.5 MHz/5150~5905 MHz, 50 Ω, VSWR<2.0, gain** 3.0 dBi, omnidirectional, RP-SMA male connector	
BLE antenna	2400~2500 MHz, 50 Ω, VSWR<2.5, gain** 2.5 dBi, omnidirectional, RP-SMA male connector	

<sup>\*</sup>Order code dependent

<sup>\*\*</sup>Higher gain antenna can be connected to compensate for cable attenuation when a cable is used. The user is responsible for the compliance with the legal regulations.



# WHAT'S IN THE BOX?

#### STANDARD PACKAGE CONTAINS\*

- Router RUTX14
- 24 W PSU
- 4 x LTE antennas (swivel, SMA male)
- 2 x WiFi antennas (magnetic mount, RP-SMA male, 1.5 m cable)
- 1 x GNSS antenna (adhesive, SMA male, 3 m cable)
- 1 x Bluetooth antenna (magnetic mount, RP-SMA male, 1.5 m cable)
- Ethernet cable (1.5 m)
- SIM Adapter kit
- QSG (Quick Start Guide)
- RMS Flyer
- Packaging box





**ROUTER RUTX14** 



24 W PSU



4 X LTE ANTENNAS (SWIVEL, SMA MALE)



2 X WIFI ANTENNAS (MAGNETIC MOUNT, RP-SMA MALE, 1.5 M CABLE)



1 X GNSS ANTENNA (ADHESIVE, SMA MALE, 3 M CABLE)



1 X BLUETOOTH ANTENNA (MAGNETIC MOUNT, RP-SMA MALE, 1.5 M CABLE)



ETHERNET CABLE (1.5 M)



SIM ADAPTER KIT

<sup>\*</sup> For all standard order codes standard package contents are the same, execpt for PSU.



# **STANDARD ORDER CODES**

PRODUCT CODE	HS CODE	HTS CODE	PACKAGE CONTAINS
RUTX14000000	851762	8517.62.00	Standard package

For more information on all available packaging options – please contact us directly.

# **AVAILABLE VERSIONS**

PRODUCT CODE	REGION (OPERATOR)	FREQUENCY
RUTX14 0****	Europe, the Middle East, Africa, APAC¹, Brasil, Australia	<ul><li>4G (LTE-FDD): B1, B3, B5, B7, B8, B20, B28</li><li>4G (LTE-TDD): B38, B40, B41</li><li>3G: B1, B3, B5, B8</li></ul>

The price and lead-times for region (operator) specific versions may vary. For more information please contact us. 1 - Excluding Japan and CMCC



# **MOUNTING OPTIONS**

## **DIN RAIL KIT**

Value
35mm DIN Rail
Low carbon steel
57g
Philips Pan Head screw #6-32×3/16, 2pcs
82 mm x 46 mm x 20 mm
V

#### **DIN RAIL KIT**

- DIN Rail adapter
- Philips Pan Head screw #6-32×3/16, 2pcs for RUT2xx/RUT9xx



ORDER CODE	HS CODE	HTS CODE
PR5MEC00	73269098	7326.90.98

For more information on all available packaging options – please contact us directly.

## **COMPACT DIN RAIL KIT**

Parameter	Value
Mounting standard	35mm DIN Rail
Material	ABS + PC plastic
Weight	6.5 g
Screws included	Philips Pan Head screw #6-32×3/16, 2pcs
Dimensions	70 mm x 25 mm x 14,5 mm
RoHS Compliant	V

#### **DIN RAIL KIT**

- Compact plastic DIN Rail adapter (70x25x14,5mm)
- Philips Pan Head screw #6-32×3/16, 2pcs

ORDER CODE	HS CODE	HTS CODE
PR5MEC11	73269098	7326.90.98

For more information on all available packaging options – please contact us directly.

## **SURFACE MOUNTING KIT**

Parameter	Value
Mounting standard	Flat surface mount
Material	ABS + PC plastic
Weight	2x5 g
Screws included	Philips Pan Head screw #6-32×3/16, 2pcs
Dimensions	25 mm x 48 mm x 7.5 mm
RoHS Compliant	V

#### **DIN RAIL KIT**

- Surface mounting kit
- Philips Pan Head screw #6-32×3/16, 2pcs

ORDER CODE	HS CODE	HTS CODE
PR5MEC12	73269098	7326.90.98

For more information on all available packaging options – please contact us directly.





# **RUTX14 SPATIAL MEASUREMENTS & WEIGHT**

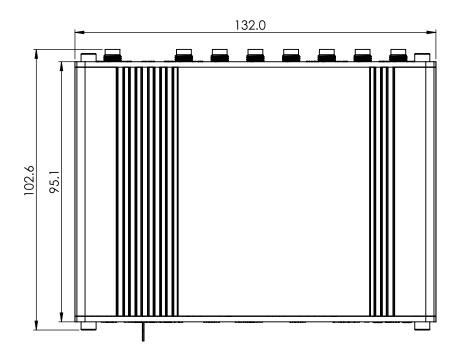
#### **MAIN MEASUREMENTS**

W x H x D dimensions for RUTX14:

Device housing\*: 132 x 44 x 95 Box: 355 x 60 x 175

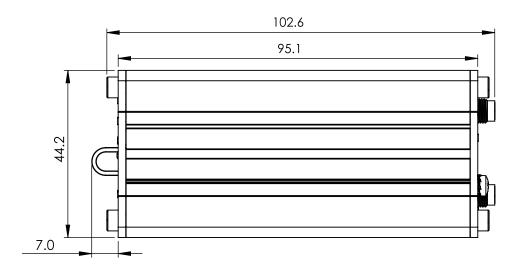
#### **TOP VIEW**

The figure below depicts the measurements of RUTX14 and its components as seen from the top:



#### **RIGHT VIEW**

The figure below depicts the measurements of RUTX14 and its components as seen from the right side:

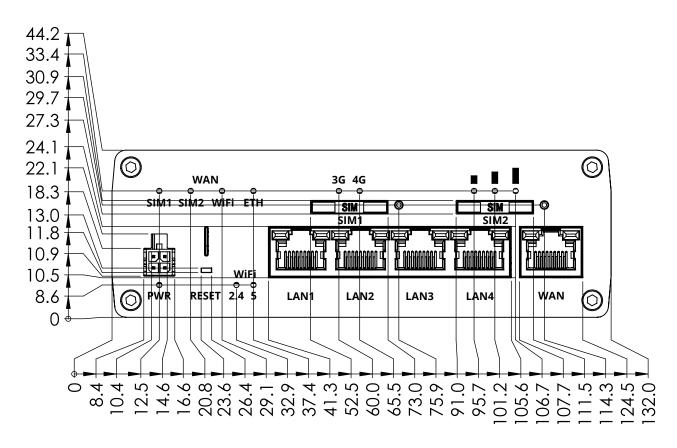


<sup>\*</sup>Housing measurements are presented without antenna connectors and screws; for measurements of other device elements look to the sections below.



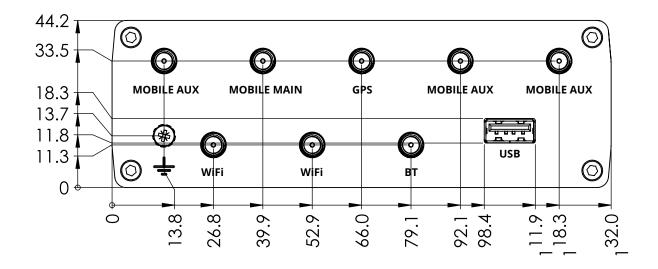
#### **FRONT VIEW**

The figure below depicts the measurements of RUTX14 and its components as seen from the front panel side:



#### **REAR VIEW**

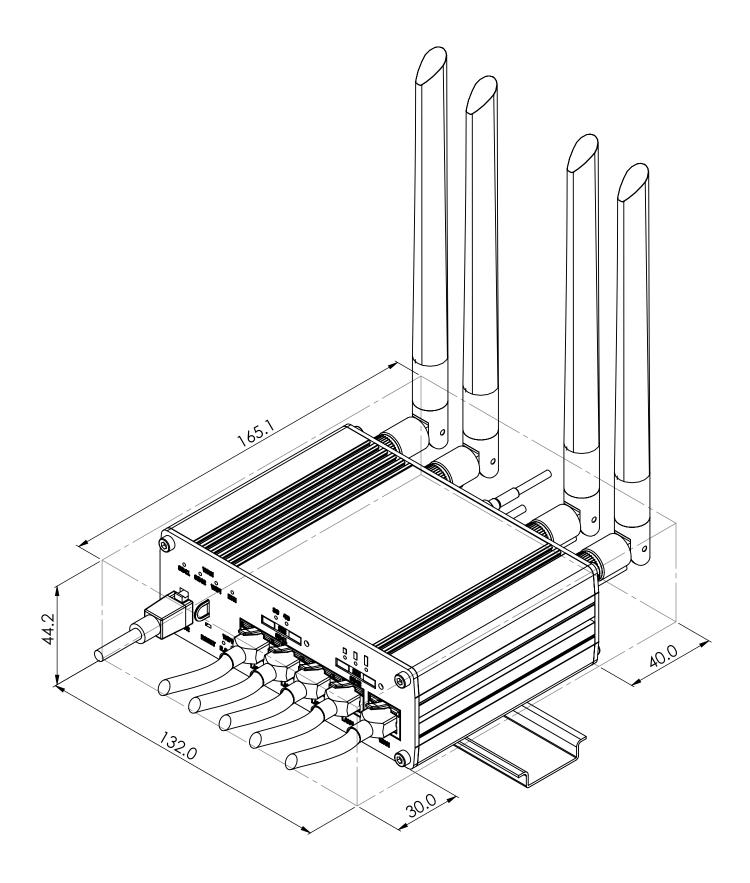
The figure below depicts the measurements of RUTX14 and its components as seen from the back panel side:





#### MOUNTING SPACE REQUIREMENTS

 $The figure \ below \ depicts \ an \ approximation \ of the \ device's \ dimensions \ when \ cables \ and \ antennas \ are \ attached:$ 





#### DIN RAIL

The scheme below depicts protrusion measurements of an attached DIN Rail:

