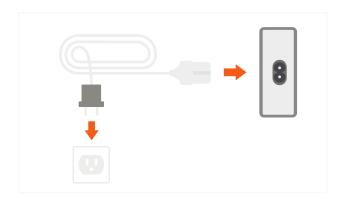
## 108W PRO USB-C PD DESKTOP CHARGER

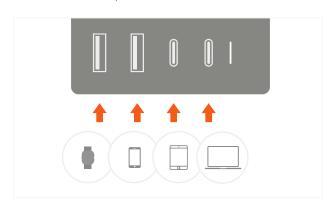
1 Connect the power cord to the back side of the Travel Charger and plug it into a wall outlet.

LED light indicates when charger is in use



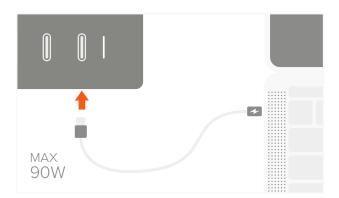
2 Supports charging up to four devices simultaneously.

Total max output 108W



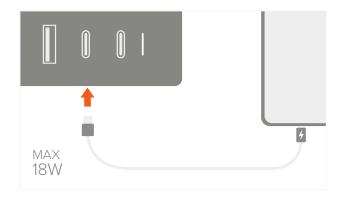
3 Connect a Type-C laptop or tablet to the first USB-C PD port.

Max output 90W



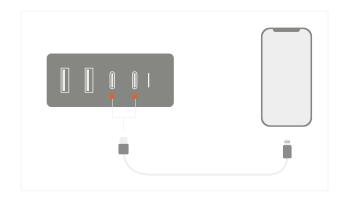
4 Connect a Type-C smartphone or tablet to the second USB-C PD port.

Max output 18W



Fast charge USB-C PD devices using an Apple MFi-Certified USB-C to Lightning cable.

Cable not included



6 Connect up to two USB devices to the USB-A ports.

Combined max output 12W

