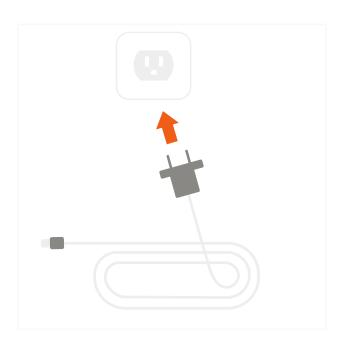
INSTRUCTIONAL GUIDE

WIRELESS CHARGER V2

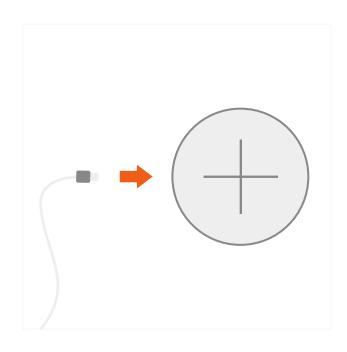
1 Connect Type-C power adapter to electrical outlet.

Use with Quick Charging (QC) or USB-C Power Delivery (PD) adapter for quick charging speeds.

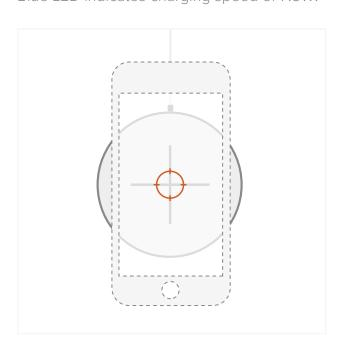


2 Connect the Wireless Charger V2 to Type-C power adapter.

Adapter not included.



3 Place the phone with Wireless Charging enabled on the center of the charging pad.
Blue LED indicates charging speed of 7.5W.



4 When the phone is fully charged turn off the Wireless Charger V2 by unplugging USB adapter from electrical outlet or Type-C from the device.

