
ECO HARDSHELL CASE


FOR MACBOOK AIR M2



Before installing the Eco Hardshell Case, please properly clean your computer.



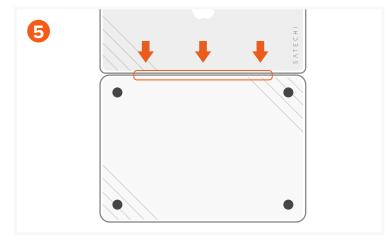
When installing the top case, ensure all **6 clips** snap into place.



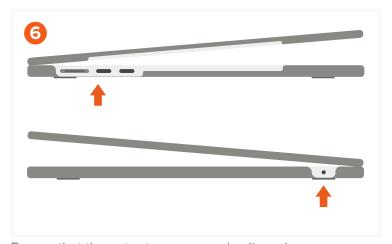
If installed correctly, the logo should be on the bottom right.



When installing the bottom case, ensure all **7 clips** snap into place.



Ensure this long clip snaps into place as well. If it does not snap into place, the case will fall off.



Ensure that the cutouts are properly aligned.