
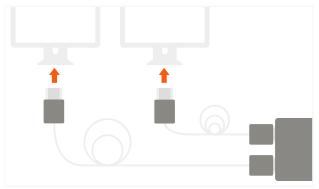
INSTRUCTIONAL GUIDE TYPE-C DUAL HDMI ADAPTER

1 Plug in the Type-C Dual HDMI Adapter to your device's two USB-C ports.

LED indicator light will illuminate when connected

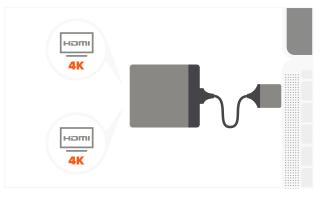


3 Connect the cables to your HDMI-enabled monitors for extended 4K HDMI display. Supports only direct HDMI to HDMI connection. Does not support DVI/VGA

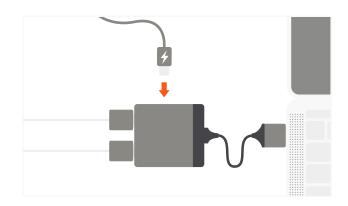


2 Insert two HDMI cables into the adapter's dual HDMI ports.

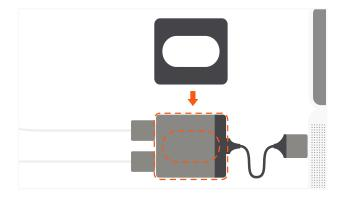
HDMI 2.0 cable is recommended for optimal functionality



 Connect charger to pass through port to charge your device. Max output: 60W



5 We recommend using the included silicone cover when connecting two 4K 60Hz monitors with power, as max operating temperatures may range up to 52°C/126°F.



DEPENDING ON COMPUTER'S TECHNICAL SPECIFICATIONS, STREAMING AT 4K 60HZ FOR EXTENDED PERIODS OF TIME MAY CAUSE A SLIGHT LAG IN VIDEO OUTPUT.