## INSTRUCTIONAL GUIDE TYPE-C MULTI-PORT ADAPTER V2

Connect the Type-C Multi-Port Adapter V2 to Type-C port of your Macbook. Compatible with 2016/2017 MacBook and 2016/2017 MacBook Pro.




Connect external monitor to HDMI port of the Adapter with HDMI Cable.

HDMI port requires a direct HDMI to HDMI connection. Not recommended with VGA/DVI monitors.



5 Connect USB HDD/SSD/Thumb or any USB Device to USB Type-A ports.


Not compatible with Apple SuperDrive.



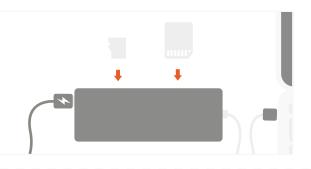
- Connect native Macbook charger to pass through port to charge your Macbook.
  Blue LED indicates that Adapter is powered.
- 4 Connect Ethernet Cable to Ethernet Port.



6 Charge phones through USB ports of the Adapter using native charging cables.



Attach either Micro SD or SD Card to appropriate slot of the Adapter.



NOTE: OPERATING TEMPERATURE IS 86-122°F