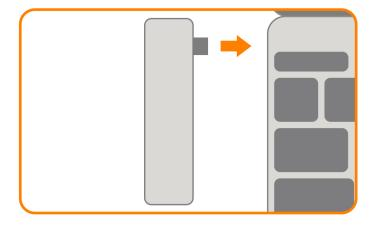

Instructional Guide

Type-C USB Passthrough Hub

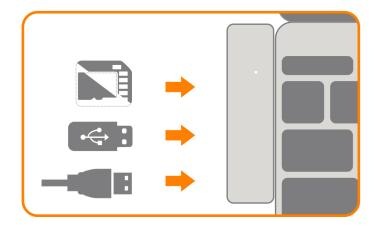
1. Plug the hub into Type-C USB port.



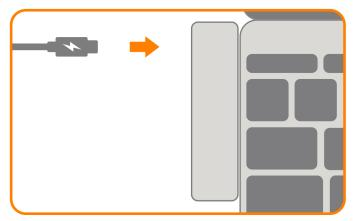
2. When the hub is plugged correctly the **LED** on the hub will turn on.



3. Connect your devices to the hub ports.



4. Plug charging cable into **Type-C port** to charge your Macbook.



5. To unplug the hub pull its top side gently in the direction opposite to the connector.

