

Portable Speaker System with Bluetooth and FM-radio

USER MANUAL





PS-500 PS-550

www.sven.fi



Portable Speaker System with Bluetooth and FM-radio

Congratulations on your purchase of the SVEN speaker system!

COPYRIGHT

© 2021. SVEN PTE. LTD. Version 1.0 (31.05.2021).

This Manual and information contained in it are copyrighted. All rights reserved.

BUYER RECOMMENDATIONS

• Unpack the device carefully. Make sure there are no accessories left in the box. Check up the device for damage; if the product was damaged during transportation, address the firm which carried out the delivery; if the product functions incorrectly, address the dealer at once.

- Shipping and transportation equipment is permitted only in the original container.
- Does not require special conditions for realization.
- Dispose of in accordance with regulations for the disposal of household and computer equipment.

APPLICATION

SVEN PS-500, PS-550 portable multimedia speaker system with Bluetooth and FM-radio is designed for operation with PC, notebooks and other mobile devices by means of data transfer via Bluetooth protocol. It can be also used in internet telephony, during video conferences, in multimedia applications, in interactive games, for speech recognition and foreign language teaching. Microphone input with echo function, FM-tuner and the player with USB-flash and micro SD-cards are included.

PACKAGE CONTENTS

- Speaker system 1 pc
- 3.5 mm mini-jack to 3.5 mm mini-jack signal cable 1 pc
- USB to micro USB power cable 1 pc
- Carrying strap 1 pc
- User Manual 1 pc
- Warranty card 1 pc

SPECIAL FEATURES

- Bluetooth wireless signal transmission
- Effective multi-colored lighting
- Wireless connection of two speakers to one source*
- Track switching control possibility
- Wired/wireless audio signal transmission
- Built-in player for audio files from USB-flash and micro SD card
- Built-in equalizer
- Microphone input with echo function
- Built-in FM tuner
- LED display

*Only for models with date of production from 04.2021.

User Manual

PS-500 PS-550

Speaker system description

① MODE: switching modes button: Bluetooth/Radio / Player/LINE IN (short press);

- ON/OFF the service signals (long pressing in Bluetooth mode)
- ② EQ: EQ mode switch button

③ LIGHT: switching backlight modes (short press);

Turning on / off the backlight (long press)

④ DEL: FM station deletion (long press in Radio mode)

Connecting an additional speaker (only in Bluetooth mode)

repeat mode selection button (in the Player mode): ONE – repeats the current track; RAND – play tracks in the random order; ALL – plays all tracks in the sequential order

⑥ FM-/₩: next track (short pressing in Player and Bluetooth mode); Navigation on the track (long pressing in Player mode); Next track/station (in Radio mode)

⑦ AUTO SCAN/HI: Play/Pause button (in Player and Bluetooth mode); Start/Stop auto scan (long pressing in Radio mode); Mute (short pressing in Radio mode)

(1) FM+/>: next track (short pressing in Player and Bluetooth mode); Navigation on the track (long pressing in Player mode); Next track/station (in Radio mode)

DC 5V IN: micro USB jack for charger connecting, the USB port of laptop / PC

1 Indicator

1 ON/OFF: POWER button

12 Display

13 TF CARD: micro SD card slot

⁽¹⁾ USB: USB-flash card slot

1 AUX IN: 3.5 mm mini-jack for audio

signal connecting (phone, MP3 player, etc.)

16 MIC: 6.3 mm jack microphone jack

1 MIC VOL +/-: microphone volume

control knob

(18) ECHO +/-: microphone echo adjustment knob

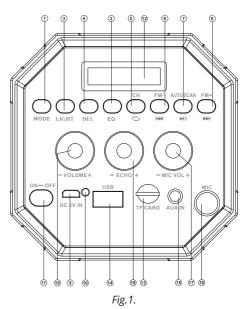
19 VOLUME: volume control knob

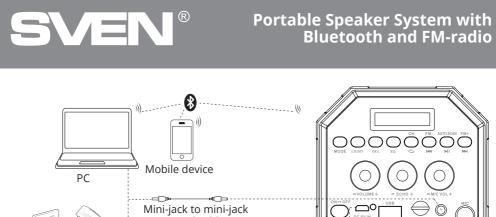
CONNECTION AND OPERATION

Attention! The built-in battery must be charged completely prior to the application. Speaker system battery charging

• Connect speaker system to a USB port of PC or USB charger using micro USB to USB cable (included). During battery charging the indicator (1) is red. Indicator (1) goes out when the battery is charged.

• The battery is used in the speaker system as an integral part of the device, therefore do not try to extract or replace it, because this can result in the warranty cancellation or the device damage.








Fig. 2. Connection diagram

OPERATION MODES

Bluetooth mode

• Wireless data transfer via the Bluetooth protocol enables to connect speaker system to compatible devises. Maximum radius of action of data transfer is 10 m. Such obstacles as walls or other electronic devices can interfere with the signal transfer.

 \bullet Turn on the speaker system Bluetooth mode – press button ① several times until display shows «bt» inscription.

• It is necessary to select the search mode of devices with Bluetooth on a signal source (telephone, notebook, smartphone, etc.). «SVEN PS-500, SVEN PS-550» massage will be displayed on the screen which is to be connected to*.

• When connection is successful, there will be a short beep and the indication of the search mode on speaker system is over**.

Radio mode

Attention! To improve the reception quality of the radio signal, connect the 3.5 mm mini-jack cable (included) to the AUX IN input B or USB to microUSB cable (included) to DC 5V IN B.

• Turn on the speaker system – press button MODE ① several times until the display shows the station frequency. Long-term pressing button ⑦ activates auto search mode. After scanning completion, the first scanned radio station will start to operate automatically. With buttons ⑥ and ⑧ select a desired radio station.

* You might have to enter «0000» code to connect some models of devices via Bluetooth.

** If the item has been already registered in the device list of a source, then the second search mode activation is not obligatory. Choose the item name «SVEN PS-500, SVEN PS-550» and the «connect» command on the source.

User Manual

PS-500 PS-550

Player mode

Attention! The file system of a micro SD carrier is FAT32. Maximum volume is 32 GB. It is not recommended to use the micro SD Ultra Speed.

• The system will enter the Player mode automatically when a carrier (USB flash or SD card) is connected to corresponding ports. Use button ⑦ to switch between Play / Pause modes. You can control tracks by using buttons ⑥ (previous track) and ⑧ (next track).

The use in the wired mode (LINE IN)

• Speaker system can be used as an external device for amplifying any audio source with a 3.5 mm output mini-jack. Connect a cable mini USB, plug 3.5 mini-jack to the audio input AUX IN ^(G). Turn the speakers to the LINE IN mode – press the MODE button ^(f) several times until «LINE» appears on the display.

Reset

• To reset the timbres and memorized radio stations: long press EQ @, «RES» appears on the display, then press button @.

Connecting an additional speaker

(Only for models with date of production from 04.2021.)

For models PS-500/PS-550 you can connect an additional speaker (Bluetooth mode only):

- Turn both speakers into Bluetooth mode;
- Make sure both the PS-500/550 is not connected to the source by Bluetooth;
- On both speakers, press and hold button DEL ④. On display the inscription starts flashing TWS;

• If two speakers are successfully connected between themselves, the inscription TWS will glow constantly

Parameter, measurement unit	Value PS-500	Value PS-550
Frequency response, Hz	80 - 22 000	80 - 22 000
Output power (RMS), W	36 (2 × 18)	36 (2 × 18)
Speaker diameter, mm	Ø 35 + Ø 100	Ø 35 + Ø 100
Bluetooth supported profiles	HSP, HFP, A2DP, AVRCP	HSP, HFP, A2DP, AVRCP
Radius of operation, m	until 10	until 10
Battery capacity, mA*h	2 000 (2 pcs)	2 000 (2 pcs)
Power supply, V	USB/DC 5V	USB/DC 5V
Weight, kg	3000	3150
Dimensions, mm	465 × 210 × 200	460 × 210 × 195

TECHNICAL SPECIFICATIONS

Notes:

• Technical specifications given in this table are supplemental information and cannot give occasion to claims.

• Technical specifications and package contents are subject to change without notice due to the improvement of SVEN production.

Portable Speaker System with Bluetooth and FM-radio



Models: PS-500, PS-550

Importer: Tiralana OY, Office 102, Kotolahdentie 15, 48310 Kotka, Finland.

Импортер в России: ООО «Регард», 105082, г. Москва, ул. Фридриха Энгельса, д.75, стр. 5. Уполномоченная организация в России: ООО «РТ-Ф», 105082, г. Москва, ул. Фридриха Энгельса, д. 56, стр. 1. Условия гарантийного обслуживания смотрите в гарантийном талоне или на сайте **www.sven.fi**. Гарантийный срок: 12 мес. Срок службы: 2 года. Производитель: «СВЕН ПТЕ. Лимитед», 176 Джу Чиат Роуд, № 02-02, Сингапур, 427447. Произведено под контролем «Свен Скандинавия Лимитед», 48310, Финляндия, Кот-

ка, Котолахдентие, 15. Сделано в Китае.

Manufacturer: SVEN PTE. LTD, 176 Joo Chiat Road, № 02-02, Singapore, 427447.

Produced under the control of Oy Sven Scandinavia Ltd. 15, Kotolahdentie, Kotka, Finland, 48310. Made in China.

® Registered Trademark of Oy SVEN Scandinavia Ltd. Finland.

PS-500 PS-550