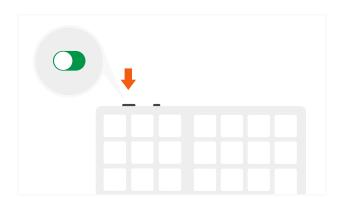
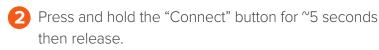
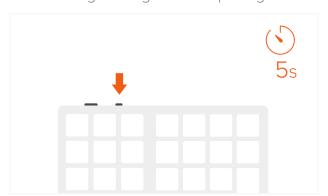
BLUETOOTH EXTENDED KEYPAD FOR MAC

1 Move the power switch to the "On" position to turn on the keypad.





Fast blinking blue light means pairing mode




3 Open Bluetooth settings on your device to complete connection process.

Connection is indicated by solid blue light for ~5 seconds, then light turns off

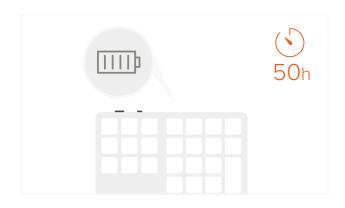


4 To preserve battery life, the keypad will enter automatically sleep mode after ~1 hour of inactivity. Press any key to wake up the keypad



The keypad can be continuously used for up to 50 hours between full charges.

Low battery is indicated by slow blinking blue light



6 Please use the included cable to recharge your keypad for 2-3 hours or until red light turns off.
Solid red light means charging.

When solid red light turns off keypad is fully charged

